Disclaimer: Figures that are yet-to-be verified by the UN are attributed to their source. Casualty numbers have been provided by the Ministry of Health (MoH) and the Israeli authorities The fatality breakdowns currently cited are those that the MoH in Gaza has fully identified as of 7 October 2024 out of the higher number of casualties they report. The latest casuality updates are also available on the Health Cluster's Unified Dashboard.

KEY FIGURES



of food insecurity (IPC Phase 5).

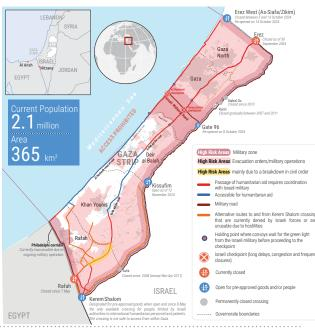
Source: MoH Gaza

internally displaced persons (90% of Gaza)



of Gaza under Israeli-issued evacuation orders, excluding those that have been revoked, as of 11 November

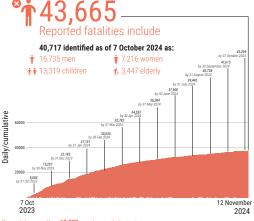
Source: UN Estimate



Israelis** Israel

> † 1.162 identified fatalities. including at least 33 children

** According to Israeli media citing official sources. *** This includes fatalities on 7 October and the immediate aftermath



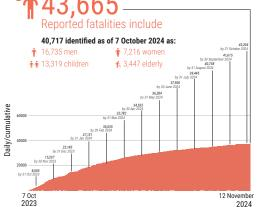
103,076

*Source: MoH Gaza

REPORTED CASUALTIES (Cumulative) as of 12 November 2024

Source: IPC Projection, November 2024 - April 2025

Palestinians*



FOOD SECURITY

- Famine thresholds may have already been crossed, or else will be in the near future in northern Gaza (Source: IPC Famine Review Committee alert, 8 November).
- 91% of the analyzed population (1.95 million) is projected* to face high levels of acute food insecurity classified in IPC Phase 3 (Crisis) or above,
- including: - $\bf 876K$ people facing emergency levels of food insecurity (IPC Phase 4).

 345K people facing catastrophic levels of food insecurity (IPC

- Phase 5, 52% of agricultural wells, and 44% of greenhouse area damaged (source: UNIOSAT, Aug 2024; FAO, 1 Sep 2024). ~70% of the fishing fleet destroyed (Food Security Sector, August 2024, 15,000 (95%) of Gaza's cattle have died, with nearly all calves slaughtered, <25,000 sheep (43%), ~3,000 goats (37%), and 34,000 birds (1%) remain alive, (source: FAO assessment, March-August 2024).

* Source: IPC Projection, November 2024 - April 2025

NUTRITION*

- Over 96% of children aged 6-23 months and women are not meeting their nutrient requirements due to lack of minimum diet diversity.
- 346,000 children under five and 160,000 pregnant and breastfeeding women require feeding and micronutrient supplements. >50,000 children are estimated to require treatment for acute
- malnutrition in 2024. *Source: Nutrition Cluster

> WATER AND SANITATION*

- 96,394 m³ of water produced and supplied on average per day between 26 October and 8 November, less than a quarter of water supply prior to October 2023. This includes nearly **58,000** m³ of water produced by municipal water wells (excluding inaccessible wells in Jabalya and Beit Lahiya).

 1 million people are at risk of sanitation-related threats, including rodents and pests (**76%**), solid waste (**54%**), sewage (**46%**), and human waste (**34%**).

 62% (**1.4 million**) of people receive less than the recommended 6 litres per person per day for drinking, cooking, and basic hydiene.

- litres per person per day for drinking, cooking, and basic hygiene.

PROTECTION

- >1 million children in need of mental health and psycho-social support (source: UNICEF).

 17 hospitals partially functional (3 in North Gaza, 7 in Gaza City, 3 in Deiral Balah, 4 in Khan Younis).
- support (source: UNICEF).

 ~17,000 children are unaccompanied or separated (source: UNICEF, as 1 in Deir al Balah, 4 in Khan Younis).

 19 out of 36 hospitals out of service
- At least 326 aid workers killed (319 nationals, 7 foreigners), some in the line of duty, including:
- **241** UN staff UNRWA: 237; WHO: 1; UNDP: 1; UNOPS: 1; UNDSS: 1. **33** PRCS staff and volunteers, including 19 while on duty.
- At least 52 other aid workers.
- 1.047 health workers killed, including some also counted under:
- aid workers above (source: MoH Gaza).

 85 Civil Defence staff killed while on duty (source: PCD)
- 174 journalists and media workers killed (source: PJS) 190 UNRWA installations damaged (source: UNRWA).

SHELTER*

- 0.9 million people in need of winterization support.

87% (41,000) of housing units were destroyed (141,000) or severely/partially damaged (270,000).
1.5 m² average space per person in IDP shelters, below the minimum emergency indicator of 3.5 m² per person.
1.34 million people in need of emergency shelter and essential

usehold items

诺 HEALTH*

- 11 field hospitals functional, including 5 fully and 6 partially (4 in
- Deir al Balah, 5 in Khan Younis, and 2 in Rafah)
- 35% of primary health care centres are partially functional (47 out of 132).
- 26% (7 out of 27) of UNRWA health centres are operational (source: UNRWA, as of 16 Oct). **16** Emergency Medical Teams (EMTs), including 4 in Gaza city
- (3 international and 1 national)
- 130 ambulances damaged (source: MoH Gaza).
- 39% (6,075 out of 15,600) of critical patients who submitted requests for medical evacuation have had their requests approved: these include **33% (5,138** out of **15,600)** who were medically evacuated abroad as of 26 August.
- As of 6 November, it is estimated that **14,000** patients are in need of medical evacuation abroad. In total, since the closure of Rafah Crossing on 7 May, 321 patients have been exceptionally evacuated outside Gaza.

*Source: Health Cluster, unless otherwise noted

REPORTED DAMAGE

>80% of commercial facilities (source: World Bank, as of Jan 24). *Source: Shelter Cluster, unless otherwise noted • 68% of the total road network (source: UNOSAT, as of Aug 24)

EDUCATION*

including foreign nationals.

~658,000 students with no access to formal education.

start of the ground operation (source: Israeli military website).

11,249 students and 444 educational staff killed and >17,335 students and 2,491 teachers injured (source: MoE, as of 12 November).

At least 87% of school buildings (493 out of 564) require either full

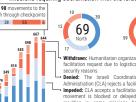
*** The reported Israeli casualties are soldiers killed or injured since the

Reported £12,425 Reported fatalities estimated 101 hostages remain in Gaza

- reconstruction or major rehabilitation (as of 6 September 2024)
- 35 university buildings were destroyed and 57 were damaged (source: MoE, as of 7 October 2024). *Source: Education Cluster, unless otherwise noted

ZUUReported fatalities

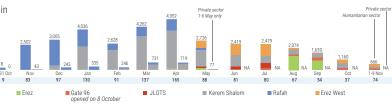
HUMANITARIAN ACCESS (1-11 Nov)



Representation in the second of the second o

•The pre-crisis average per working day in 2023 was 500 truckloads, including fuel.

*Commercial trucks are not captured in the totals following 7 May, as the UN has been unable to directly observe the arrival of private sector cargo at Kerem Shalom crossing. Fuel is not



Created: 12 November 2024 Feedback: ochaopt@un.org